

SSF/SSH3565-I

35.6" Resizing LCD,1000 nits LED backlight, 1900 x 2160 Square aspect ratio 8:9

The SSF/SSH3565-I is a 35.6 inch color TFT-LCD display with special aspect ratio 8:9 and wide resolution 1900 x 2160. It is Litemax's Spanpixel series product which designed for high brightness 1000 nits with power efficiency LED backlight. It provides LCD panel with specific aspect ratios and sunlight readable for digital signage, public transportation, exhibition hall, department store, and vending machine.

Key Features

- Resizing LCD
- Square Screen (8 : 9)
- High Brightness 1000 nits
- Sunlight Readable
- LED Backlight
- Slim Bezel
- BL MTBF: 100,000 hours



Specifications Model Name SSF/SSH3565-I 35.6" Resizing LCD, 1000 nits LED backlight, 1900x2160 Description Screen Size 35.6" 598.5(H) x 680.4(V) Display Area (mm) 1000 cd/m² **Brightness** Resolution 1900x2160 **Aspect Ratio** 8:9 **Contrast Ratio** 7000:1 Pixel Pitch (mm) 0.315(H) x 0.315(V) Pixel Per Inch (PPI) 80 **Viewing Angle** 178°(H),178°(V) **Color Saturation (NTSC)** 83% **Display Colors** 1.07G 9.5ms Response Time (Typical) Panel Interface V-by-One Video Interface HDMIx2, DP **Input Power** DC24V **Power Consumption** 70W (with AD board 73W) OSD Key 5 Keys (Power Switch, Menu, +, Exit, -) **OSD Control** Brightness, Color, Contrast, Auto Turing, H/V Position...etc 626.5 x 707.9 x 25 Dimensions (mm) 12.4/15.1/14/14 mm Bezel Size(U/B/L/R) Weight (Net) 7.78kg 0 °C ~ 50 °C **Operating Temperature**

SSF= Panel + LED Driving Board

SSH= Panel + LED Driving Board + AD Control Board

Specifications are subject to change without notice.

Storage Temperature

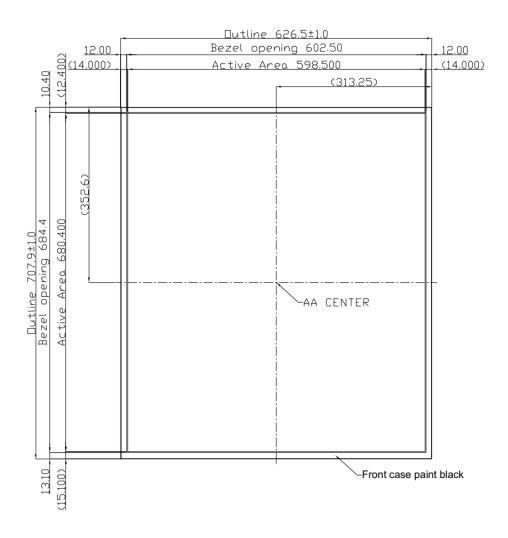
All brands or product names are trademarks or registered trademarks of their respective companies.

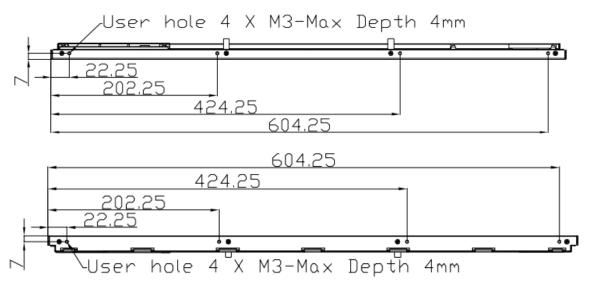
-20 °C ~ 60 °C



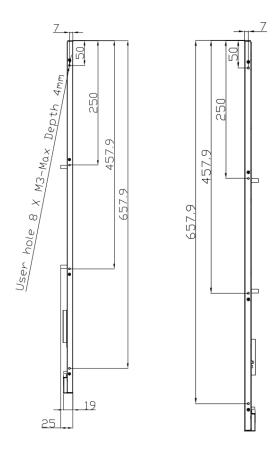
Mechanical Drawing

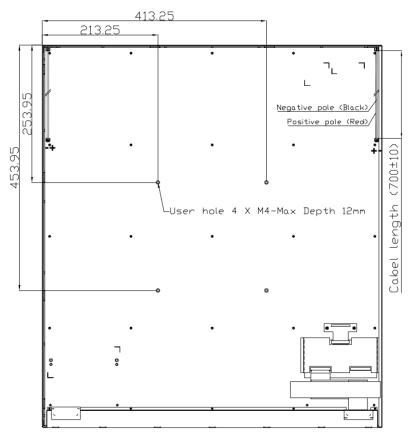
Outline Dimensions Unit: mm













Note:

Glass

- 1. Tolerance is ±0.5mm unless noted.
- 2."()" marks the reference dimension.
- 3. Front Case is black paint

Ordering Information	
Part Number	Description
SSF3565-INU-A11	35.6",1000nits,1900*2160,right,Inn,LID35C,3in1,V1
SSH3565-INU-S11	35.6",1000nits,1900*2160,right,Inn,LID35C,AD68415HHP,DC24V,3in1,V1
Optional Accessories	
Part Number	Description
840613081200	ADAPTER,24V,3.75A,90W,G99-AAL090M-N048, POWER DIN 4P,P
810618301010	CABLE,POWER.AC,1830mm USA type
810618301090	CABLE,POWER,AC,1830mm Europe type
810618301050	CABLE,POWER,AC,1830mm UK type
810618301170	CABLE,POWER,AC,1830mm Australia type
810618301031	CABLE,POWER,AC,1830mm Japan type
	By Customer Request

Tempered glass, AR coating......